ULTRA LOW CAPACITANCE STEERING DIODE/TVS ARRAY



DESCRIPTION

The PLR0524P is an ultra low capacitance steering diode/TVS array. This device is designed to protect computing applications such as gigabit Ethernet, HDMI, USB and DVI interfaces as well as telecommunication equipment and systems. The PLR0524P is available in the space-saving DFN-10 package configuration and is rated at 60 Watts peak pulse power per line for a 8/20µs waveshape.

This device meets the IEC 61000-4-2 (ESD), 61000-4-2 (EFT) and 61000-4-4 (Surge) requirements. At higher operating frequencies or faster edge rates, insertion loss and signal integrity are a major concern. This device in conjunction with passive components integrated into a TVS/filter network can be used for EMI/RFI protection.

FEATURES

- Compatible with IEC 61000-4-2 (ESD): Air 15kV, Contact 8kV
- Compatible with IEC 61000-4-4 (EFT): 40A 5/50ns
- Compatible with IEC 61000-4-5 (Lightning): 4A 8/20μs
- ESD Protection > 25 kilovolts
- 60 Watts Peak Pulse Power per Line (tp=8/20μs)
- Low Leakage Current < 0.5μA
- Protects 4 Lines
- Ultra Low Capacitance: 0.4pF Typical(I/O to I/O)
- RoHS Compliant
- REACH Compliant

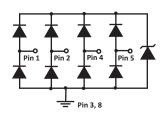
MECHANICAL CHARACTERISTICS

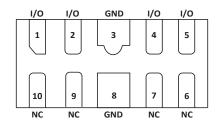
- Molded JEDEC DFN-10 Package
- Approximate Weight: 7 milligrams
- Lead-Free Pure-Tin Plating (Annealed)
- Solder Reflow Temperature:
 - Pure-Tin Sn, 100: 260-270°C
- 8mm Tape and Reel Per EIA Standard 481
 Flammability Rating UL 94V-0

APPLICATIONS

- Gigabit Ethernet
- DVI, USB and HDMI Interfaces
- High-Speed Data Line ESD Protection
- FireWire, SATA & PCIe Interfaces
- IEEE 1394 to 3.2Gbps

CIRCUIT DIAGRAM & PIN CONFIGURATION





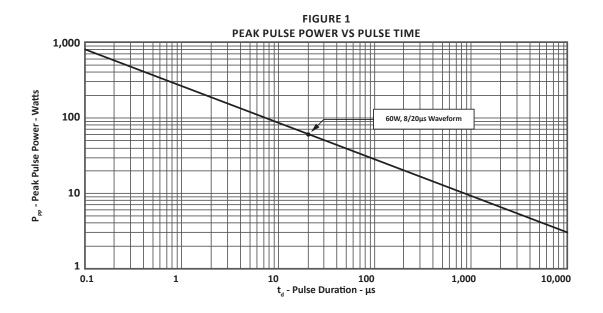
TYPICAL DEVICE CHARACTERISTICS

MAXIMUM RATINGS @ 25°C Unless Otherwise Specified							
PARAMETER	SYMBOL	VALUE	UNITS				
Operating Temperature	T _L	-55 to 150	°C				
Storage Temperature	T _{stg}	-55 to 150	°C				
Peak Pulse Power (tp = 8/20μs) - See Figure 1	P _{PP}	60	Watts				

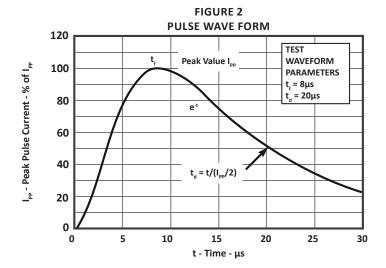
ELECTRICAL CHARACTERISTICS PER LINE @ 25°C Unless Otherwise Specified								
PART NUMBER	DEVICE MARKING	RATED STAND-OFF VOLTAGE V WM VOLTS	MINIMUM BREAKDOWN VOLTAGE @ 1mA V(BR) VOLTS	MAXIMUM CLAMPING VOLTAGE (Fig. 2) (Note 1) @ I _p = 1A V _c VOLTS	MAXIMUM CLAMPING VOLTAGE (Fig. 2) (Note 1) @ I _p = 4A V _c VOLTS	MAXIMUM LEAKAGE CURRENT @V _{wM} Ι _D μΑ	TYPICAL CAPACITANCE (Note 1) @0V, 1MHz C pF	
PLR0524P	524	5.0	6.0	12.5	16.5	0.5	0.8	

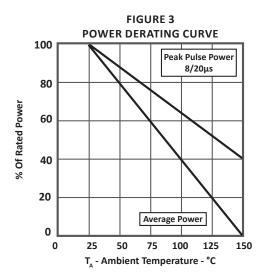
NOTES

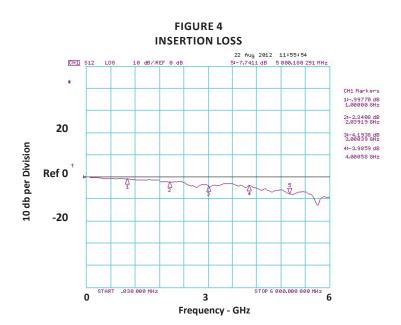
1. I/O to Ground.



TYPICAL DEVICE CHARACTERISTICS









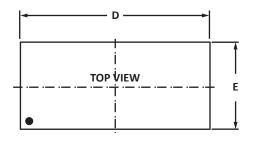
DFN-10S1 PACKAGE INFORMATION

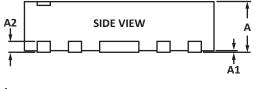
OUTLINE DIMENSIONS							
DIM	MILLIN	IETERS	INCHES				
	MIN	MAX	MIN	MAX			
Α	0.56	0.65	0.22	0.026			
A1	0.00	0.05	0.000	0.002			
A2	0.13	0.203	0.005	0.008			
b	0.15	0.25	0.006	0.010			
b1	0.35	0.45	0.014	0.018			
D	2.40	2.60	0.094	0.102			
E	0.90	1.10	0.035	0.043			
е	0.50 N	ominal	0.020 N	Iominal			
L	0.36	0.46	0.014	0.018			
NOTES							

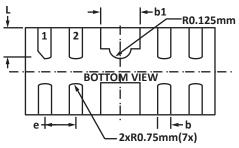
1. Controlling dimension: millimeters.

NOTES

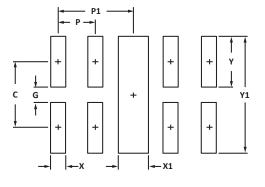
1. Controlling dimension: millimeters.



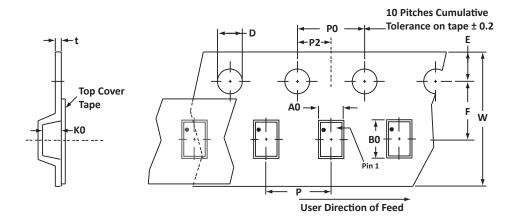




PAD LAYOUT						
DIM	MILLIMETERS	INCHES				
ווועו	NOMINAL	NOMINAL				
С	0.675	0.34				
G	0.20	0.008				
Р	0.50	0.020				
P1	1.00	0.039				
Х	0.20	0.008				
X1	0.40	0.016				
Υ	0.675	0.027				
Y1	1.55	0.061				



TAPE AND REEL



SPECIFICATIONS												
REEL DIA.	TAPE WIDTH	A0	В0	ко	D	E	F	w	P0	P2	Р	tmax
178mm (7")	8mm	1.20 ± 0.10	2.70 ± 0.10	0.75 ± 0.10	1.50 ± 0.10	1.75 ± 0.10	3.50 ± 0.05	8.00 ± 0.30	4.00 ± 0.10	2.00 ± 0.05	4.00 ± 0.10	0.25

NOTES

- 1. Dimensions are in millimeters.
- 2. Surface mount product is taped and reeled in accordance with EIA-481.
- 3. Suffix T7 = 7" Reel 3,000 pieces per 8mm tape.
- 4. Marking on Part marking code (see page 2) and pin 1 dot.

Package outline, pad layout and tape specifications per document number 06083.RO.

ORDERING INFORMATION								
BASE PART NUMBER	REEL SIZE	TUBE QTY						
PLR0524P n/a -T7 3,000				7"	n/a			
This device is only available in a Lead-Free configuration.								

05381.R0 8/12 Page 5 <u>www.protekdevices.com</u>



COMPANY INFORMATION

COMPANY PROFILE

ProTek Devices, based in Tempe, Arizona USA, is a manufacturer of Transient Voltage Suppression (TVS) products designed specifically for the protection of electronic systems from the effects of lightning, Electrostatic Discharge (ESD), Nuclear Electromagnetic Pulse (NEMP), inductive switching and EMI/RFI. With over 25 years of engineering and manufacturing experience, ProTek designs TVS devices that provide application specific protection solutions for all electronic equipment/systems.

ProTek Devices Analog Products Division, also manufactures analog interface, control, RF and power management products.

CONTACT US

Corporate Headquarters

2929 South Fair Lane Tempe, Arizona 85282 USA

By Telephone

General: 602-431-8101 Sales: 602-414-5109

Customer Service: 602-414-5114

By Fax

General: 602-431-2288

By E-mail:

Sales: sales@protekdevices.com

Customer Service: service@protekdevices.com
Technical Support: support@protekdevices.com

Web

www.protekdevices.com www.protekanalog.com

COPYRIGHT © ProTek Devices 2012 - This literature is subject to all applicable copyright laws and is not for resale in any manner.

SPECIFICATIONS: ProTek reserves the right to change the electrical and or mechanical characteristics described herein without notice.

DESIGN CHANGES: ProTek reserves the right to discontinue product lines without notice and that the final judgement concerning selection and specifications is the buyer's and that in furnishing engineering and technical assistance. ProTek assumes no responsibility with respect to the selection or specifications of such products. ProTek makes no warranty, representation or guarantee regarding the suitability of its products for any particular purpose, nor does ProTek assume any liability arising out of the application or use of any product or circuit and specifically disclaims any and all liability without limitation special, consequential or incidental damages.

LIFE SUPPORT POLICY: ProTek Devices products are not authorized for use in life support systems without written consent from the factory.